RANGE SP9

SINGLE-WHEELED SEMI-MOUNTED PLOUGHS





Semi-mounted ploughs

Manoeuvrability, sturdiness, ergonomics

RANGE SP 9

The know-how and experience from Gregoire-Besson allows the SP range to be reliable and adaptable.

An ideal plough for high output.





Typical turnover

Rack-and-pinion system

- Gregoire-Besson exclusivity
- Reliability proven during several World Records
- More than 15 000 units already in service

Smooth use

- No shocks during turnover
- Movement can be reversed or stopped at any time without risk
- Articulated rear wheel can be steered
- · Constant turnover speed



Pivoted headstock

- 110° turning angle
- Manoeuvrability and headlands shortened
- Hydraulic weight transfer control (optional equipment, Gregoire-Besson patented) : optimal weight transfer in hard conditions, use in extreme conditions and energy hp savings.



Compact frame, «Z» designed

Wheel position optimized

In the field:

- Rear positioned = optimal weight transfer
- · No overhanging

During turnover and transport, the centre of gravity is lowered:

- Stability
- · Pressure on lower link arms is reduced

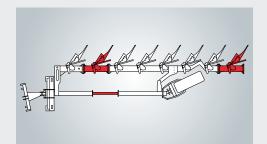






A large wheel

- Large diameter to easily pass over obstacles
- Large width for better lift capacity and improved stability
- Wheel tractor profile to work in the most difficult conditions
- · Hydropneumatic suspension



Configuration adapted to your needs

- Extension : up to 2 additional furrows
- Gregoire-Besson exclusivity: one additional furrow mounted on front frame, to optimize weight transfer whatever the number of plough bodies



A complete and modern range

- Adjustable working width (multi-position element support bracket) or hydraulic variable width
- Disc coulter (optional equipment)
- Hydraulic function selector (standard for W9 model)



Semi-mounted ploughs

Manoeuvrability, sturdiness, ergonomics

RANGE SP 9

Gregoire-Besson offers today the largest range of singlewheeled ploughs, resulting from years of testing and customer listening.

- From 5 to 9 furrows
- Mechanical or hydraulic working width adjustment
- In-furrow or on land ploughing





- In-furrow ploughing
- Front furrow adjustment (slide)
- «Double-armed» wheel
- mounting bracket
 Wheel diameter: from 1000 to 1220 mm
- Inner distance between tyres:
 - Min.: 1,20 m
 - Max.: 1.80 m



SPMF 9 / SPMFW 9

- · In-furrow ploughing
- Front furrow adjustment (compass)
- «Single-armed» wheel mounting bracket:
- Easy access to the wheel
- Possibility to work without the first body
- Wheel of diameter 1220 mm
 - Inner distance between tyres:
 - Min.: 1,20 m
 - Max.: 2.00 m



SPLM 9 / SPLMW 9

- - Front furrow adjustment (compass)
 - Wheel of diameter 1220 mm
 - «Single-armed» wheel mounting bracket
 - Easy access to the wheel
- Tractor overall width: up 3.50m (on-land ploughing)
- Inner distance between tyres:
 - Min.: 1.40 m





Weights and HP requirements only indicative, subject to variations following options and type of soil * only on SP9 model



Power control in all circumstances

Hard conditions

Safety device type B


- 2 x shearbolts
- Choice of shearbolt strength: 8.8 or 10.9
- · Pivot point positioned vertically from the point



- tripping
 Point pressure capacity from 700 to 2800 kg
- Ground clearance : 78 cm



- Mounted on 4 independent ball bearings allowing both vertical and lateral movement
- Point pressure capacity from 620 to 1600 kg
- · Articulation axle assemblied with grease fitting
- Mounted on double linking rods, ground clearance : 85 cm



For very hard conditions

- Resized interaxle to increase point pressure capacity (700 to 2800 $\mbox{Kg}\mbox{)}$
- Ground clearance : 70 cm



Genuine Gregoire-Besson wearing parts

The simpliest way to achieve high output

For its wearing parts, Gregoire-Besson uses the best technologies to reach higher quality.

Parts are designed to be easy to pull, long-lasting, to ensure penetration and lead to top-of-the-range ploughing.

Genuine Gregoire-Besson wearing parts: use what you have paid for!

Example: Genuine Gregoire-Besson 3-holes point: "2 Kg purchase, 400g junk, 80% used!"

Reinforced share / carbide Genuine reinforced share, allowing ploughing without point where appropriate







Wearing plate to improve landside longlasting

3-holes point / carbide

4 positions for a material optimal use (specific to Gregoire-Besson)

Easy to pull and less aggressive, the point is well adapted to stony conditions




Self-sharpening bar point

- ø 35 x 35 mm as standard equipment
- Adjustable and reversible
- Makes it possible for the point to penetrate into the soil deeply, independently from the share



Mouldboards Large choice to suit all conditions. Short or long, plain or slatted, helicoidal or cylindrical Cylindrical mouldboard Helicoidal mouldboard Slatted mouldboard Plastic mouldboard



Genuine Gregoire-Besson wearing parts are covered by the GB warranty against breaking and deformation.



A l'épreuve du temps

www.gregoire-besson.com

RANGE SP9



www.titanmachinery.ro

BUCUREȘTI - Parcul Industrial A1, Autostrada București-Pitești km 13.2, Ilfov **Tel: 0374 367600**

CLUJ - Str. Gării nr. 8A Localitate Bonțida, Județul Cluj

CONSTANȚA - Str. Tulcei nr. 108-109, Localitatea Lumina, jud. Constanța

CRAIOVA - Calea E ORADEA - Str. Ma

ROMAN

Calea Bucureşti nr 136/10, Com. Pieleşti, Judeţul Dolj
 Str. Matei Corvin, Nr. 110, Oradea, Judeţul Bihor
 Str. Libertatii FN, Comuna Cordun, Roman, Judeţul Neamt

SLOBOZIA - Centrul de Afaceri Hamilton, Şoseaua Slobozia - DN2A TIMIŞOARA - Calea Lugojului nr. 58-60, Com. Ghiroda, jud. Timiş

office@titanmachinery.ro cluj@titanmachinery.ro constanta@titanmachinery.ro craiova@titanmachinery.ro oradea@titanmachinery.ro roman@titanmachinery.ro slobozia@titanmachinery.ro timisoara@titanmachinery.ro